PARTNERS GROUP GLOBAL VALUE FUND W (AUD)

Monthly report as of 30 April 2021

Positive performance development in April

- Unit price up by 1.3%
- New private equity direct investment in Wedgewood Pharmacy
- Exit of private debt direct investment BioClinica

In April, Partners Group Global Value Fund (AUD) performed positively and increased by 1.3%. The month was characterized by the ongoing solid development of the private equity direct investments as well as an increased investment and exit activity in the portfolio.

During the month the Fund invested in Wedgewood Pharmacy, the largest veterinary specialty pharmaceutical player in the US. Founded in 1980 and headquartered in New Jersey, Wedgewood is the largest specialty provider of compounded medications for animals experiencing acute and chronic conditions. The company maintains 66'000 relationships with veterinarians and serves over 360'000 pet owners annually. Wedgewood operates in a resilient market underpinned by strong fundamental growth drivers, such as pet humanization trends and longer pet life expectancy. The compounding veterinary medicine market, is expected to grow at a double-digit CAGR through 2023, outpacing the overall pet medication market. Following the acquisition, Partners Group will collaborate with Wedgewood to drive organic growth through investing in the company's sales and marketing functions, enhancing technology to drive digital engagement and expanding its veterinary footprint.

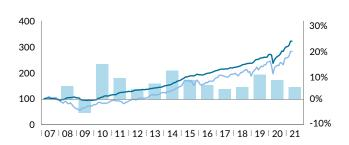
In addition, the Fund's debt investment in BioClinica was realized following the company's merger with eResearch Technology, a provider of integrated online software application services that enables the pharmaceutical, biotechnology and medical device industries to collect, interpret and distribute data during clinical trials. Founded in 1990 and based in the US, BioClinica is a provider of clinical trial imaging solutions to top pharmaceutical, biotechnology and contract re-search organizations. Operating from seven locations worldwide, the company has over 3'200 employees and its product offerings include medical imagining and cardiac safety services, clinical trial software and drug safety solutions. Partners Group initially provided debt financing to BioClinica in 2016 to support Cinven's acquisition of the company.

This Fund might restrict outflows in the future.

IMPORTANT INFORMATION: We would like to remind investors that redeeming their holdings in the Fund is subject to restrictions as set out in the Fund's constituent documents, including being subject to the ability of the Fund to redeem its holdings in the Underlying Fund. Redemptions are generally subject to a maximum per dealing day expressed as a percentage of the net asset value. In certain circumstances redemptions in the Underlying Fund may also be suspended thus affecting redemptions of the Fund.

Key figures								
In AUD	31.03.2021	30.04.2021	YTD					
NAV per share	2.7992	2.8349	7.4%					
Master Fund size (in million) ¹	7'647.03	7'936.86						
Investment level	88.7%	87.0%						
Performance (since inception)	186.0%	189.7%						
Monthly volatility (since inception)	5.5%	5.5%						

Net performance since inception



■ PG GL Value SICAV I EUR ■ MSCI World TR ■ Performance (RHS)

Largest ten direct investments							
1.	GlobalLogic	Information technology					
2.	Cerba HealthCare	Healthcare					
3.	United States Infrastructure Corporation	Utilities					
4.	Civica	Information technology					
5.	CPA Global (Clarivate merger)	Information technology					
6.	Foncia	Financials					
7.	Ammega (Megadyne - Ammeraal Beltech)	Industrials					
8.	STADA Arzneimittel AG	Healthcare					
9.	Techem	Industrials					
10.	Project Gold Chain	Healthcare					

Net perfomance

Name	1 month	3 months	6 months	1 year	3 years	5 years	7 years	10 years	ITD ann.
PG GL Value SICAV W AUD	1.3%	7.1%	12.2%	26.5%	13.4%	12.2%	12.6%	12.6%	9.9%

Monthly net performance³

	Jan	Feb	Mar	Apr	May	Jun	Jul	Aug	Sep	Oct	Nov	Dec	Year
2007			0.8%	1.2%	0.4%	-0,9%	-2.1%	1.3%	-1.3%	-0.7%	-2.4%	-1.2%	-4.7%
2008	-1.7%	3.0%	-0.2%	1.2%	4.4%	1.9%	-0.2%	0.9%	-0.1%	1.4%	0.2%	-3.4%	7.6%
2009	1.0%	-1.0%	-5.7%	-1.8%	-0.9%	-0.2%	-0.6%	-0.3%	2.3%	-1.9%	0.0%	1.4%	-7.6%
2010	0.7%	0.6%	5.5%	0.9%	3.2%	0.1%	3.7%	1.2%	-0.3%	-0.3%	2.4%	1.3%	20.5%
2011	0.9%	0.4%	-0.5%	2.8%	2.4%	2.0%	0.6%	-0.1%	1.4%	0.0%	1.0%	0.9%	12.4%
2012	-0.6%	0.4%	1.0%	2.2%	0.7%	-0.3%	-0.9%	1.2%	2.0%	0.4%	-0.3%	1.6%	7.7%
2013	0.8%	0.7%	0.3%	0.9%	3.5%	2.1%	2.0%	1.0%	-0.1%	0.1%	2.2%	3.3%	18.1%
2014	1.4%	0.3%	0.2%	0.8%	0.4%	2.1%	2.0%	-0.2%	3.6%	1.1%	1.6%	2.1%	16.5%
2015	1.5%	1.2%	2.1%	-0.0%	1.9%	1.1%	2.2%	1.5%	-0.0%	0.8%	-0.3%	-0.2%	12.3%
2016	1.0%	-0.7%	-0.7%	1.8%	2.1%	0.1%	0.0%	0.8%	0.9%	0.6%	1.3%	1.6%	9.2%
2017	-0.3%	0.4%	1.3%	1.8%	1.1%	0.0%	0.1%	0.4%	1.9%	1.0%	0.7%	0.5%	9.2%
2018	0.2%	1.6%	1.1%	1.0%	-0.2%	2.6%	0.6%	1.1%	1.3%	0.1%	-0.2%	1.4%	11.0%
2019	-0.3%	2.6%	2.7%	0.9%	0.7%	2.1%	0.6%	0.6%	0.8%	-0.3%	0.9%	2.9%	15.0%
2020	1.6%	0.2%	-10.7%	3.3%	3.0%	1.0%	1.8%	1.7%	4.6%	0.2%	3.4%	1.0%	10.5%
2021	0.3%	1.0%	4.7%	1.3%									7.4%

Past performance is not indicative of future results. There is no assurance that similar investments will be made nor that similar results will be achieved. Performance is net of all fees. Starting with 2020, performance (since inception), June monthly net performance, and full-year net performance figures include the impact of reinvested distributions allocated to investors



PARTNERS GROUP GLOBAL VALUE FUND W (AUD)

Monthly report as of 30 April 2021

Partners Group Global Value Fund (AUD) is an Australian unit trust with the objective of achieving capital growth over the medium- and long-term by investing in private equity. It provides investors with a broad diversification across geographies, financing stages and investment types, while using Partners Group's relative value investment approach to systematically overweight those segments and investment types that offer attractive value at a given point in time, in order to significantly enhance risk-adjusted returns. The Fund allows investors to subscribe and redeem shares on a monthly basis, thus avoiding the long lock-up periods common in most private equity funds. The Fund may hedge certain currency exposure to reduce the risk of foreign exchange movements. The Fund is a feeder fund that invests in Partners Group Global Value SICAV ("Underlying Fund"). The Fund will invest in an AUD denominated share class of the Underlying Fund.

Platform pa	rtners
-------------	--------

Asgard - AMP North - AMP PPS - BT Panorama - CFS FirstWrap - Hub24 - Macquarie Wrap - MLC Wrap - Netwealth - PortfolioCare - Powerwrap

Rated by

Lonsec (Highly Recommended) - Zenith (Highly Recommended)

Investor Relations

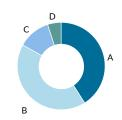
Partners Group Private Markets (Australia) Pty. Ltd. Level 32, Deutsche Bank Place 126 Phillip Street Sydney NSW 2000 Australia

Phone: +61 (2) 8216 1900 www.partnersgroupaustralia.com.au

Key facts	
Launch date	31.05.2012
Financial year-end	30 June
Term	open-ended structure
Currency	AUD
Management fee	1.75% p.a.
Distribution	cash / reinvest
APIR	ETL0276AU
ARBN	151 215 342

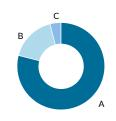
Portfolio composition

Investments by regional focus



Α	Europe	41%
В	North America	42%
С	Asia-Pacific	12%
D	Rest of World	5%

Investments by financing stage



Α	Buyout	82%
В	Special situations	14%
С	Venture capital	4%

Investments by transaction type



Α	Direct	71%
В	Primary	18%
С	Secondary	11%

1 Keyfigures Total fund size (in million) relates to the overall Partners Global Value Fund (AUD) including all share classes. 2 Net performance since inception Indexed to 100. Figures show performance of PG GV SICAV I (EUR) since inception of the share class on 28 February 2007 - figures used as reference and for illustration purpose only. Past performance is not indicative of future results. There is no assurance that similar investments will be made nor that similar results will be eachie ved. PG GV SICAV I (EUR); based on monthly valuations. MSCI World fix: Bloomberg NDDUM! Index in EUR. The inclusion of this index/benchmark is used for comparison purposes and should not be construed to mean that their observable should be construed to mean that their observable should be construed to mean that their observable should be construed to be construed to mean that should be construed to be construed to mean that should be construed to be constru

Equity Trustees Limited ("Equity Trustees") (ABN 46 004 031 298), AFSL 240975, is the Responsible Entity for the Partners Group Global Value Fund. Equity Trustees is a subsidiary of EQT Holdings Limited (ABN 22 607 797 615), a publicly list ted company on the Australian Securities Exchange (ASX: EQT). This fact sheet has been prepared by Partners Group Private Markets (Australia) Pty Ltd ("PGA"), to provide you with general information only. In preparing this fact sheet, we did not take into account the investment objectives, financial situation or particular needs of any particular person. It is not intended to take the place of professional advice and you should not should not should not particular person who relies on it. Past performance should not be taken as an indicator of future performance. You should obtain a copy of the Product Disclosure Statement before making a decision about whether to invest in this product.

The advice provided in this document is provided by Partners Group Private Markets (Australia) Pty Limited ACN 624 981 282 AFSL 509285 (PGA). Any advice provided is general financial product advice only and does not take into account your objectives, financial situation or needs. Before acting on the advice, you should consider how appropriate it is having regard to your objectives, financial situation and needs. You should consider the product disclosure statement for the fund, and consider taking to a financial adviser before making a decision to invest in, or continuing to hold, trund. Interests in the fund are issued by Equity Trustees Limited ACN 004 031 298 AFSL 240 975. The product disclosure statement for the fund is available at https://www.partnersgroupaustralia.com.au/en/our-funds/funds-overview/

PGA can be contacted via https://www.partnersgroupaustralia.com.au/en/contact/. PGA has been appointed as the investment manager and the promoter of the interests in the Partners Group Global SICAV Fund AUD by EQT in its capacity as responsible entity of the Fund. PGA may receive fees in those roles. These fees will generally be calculated as a percentage of the funds under management within the Fund. See section "Fees and other costs" in the PDS for further information about the management fee charged by the investment manager. You may request particulars of the fees that are paid to PGA and its related companies within a reasonable time of receiving the advice containing in this report.

The Lonsec Rating (assigned September 2020) presented in this document are published by Lonsec Research Pty Ltd ABN 11151 658 561 AFSL 421 445. The Rating is limited to "General Advice" (as defined in the Corporations Act 2001 (Cth)) and based solely on consideration of the investment merits of the financial product(s). Past performance information is for illustrative purposes only and is not indicative of future performance. It is not a recommendation to purchase, sell or hold Partners Group product(s), and you should seek independent financial advice before investing in this product(s). The Rating is subject to change without notice and Lonsec assumes no obligation to update the relevant document(s) following publication. Lonsec receives a fee from the Fund Manager for researching the product(s) using comprehensive and objective criteria. For further information regarding Lonsec's Ratings methodology, please refer to our website at: http://www.bey-ond.lonsec.com.au/intelligence/lonsec-ratings

The Zenith Investment Partners ("Zenith") Australian Financial Services License No. 226872 rating (assigned February 2021) referred to in this document is limited to "General Advice" (as defined by the Corporations Act 2001) for Wholesale clients only. This advice has been prepared without taking into account the objectives, financial situation or needs of any individual. It is not a specific recommendation to purchase, sell or hold the relevant product(s). Investors should seek independent financial advice before making an investment decision and should consider the pDS or offer document before making any decision and refer to the full Zenith Product Assessment available on the Zenith website. Zenith usually charges the product issuer, fund manager or a related party to conduct Product Assessments. Full details regarding Zenith's methodology, ratings definitions and regulatory compliance are available on our Product Assessment's and at http://www.zenithpartners.com.au/RegulatoryGuidelines.

