

PARTNERS GROUP GLOBAL INCOME FUND (ASX:PGG) Monthly report as of 31.07.2023

Important notice

Equity Trustees and Partners Group are pleased to announce the outcome of the resolutions put to the meeting of members of Partners Group Global Income Fund (ASX: PGG) (the "Fund") held on 2 August 2023, pursuant to the Notice of Meeting and Explanatory Memorandum dated 4 July 2023.

The following resolutions were decided on a poll and were passed:

- 1. Resolution 1: A special resolution that, subject to Resolution 2, the Fund be removed from the Official List of the ASX under Listing Rule 17.11; and
- 2. Resolution 2: A special resolution that, subject to Resolution 1, the constitution of the Fund be amended to include a 'Transition Fee'.

Trading of Units in the Fund on the ASX will be suspended after market close on 17 November 2023 after which time you will not be able to sell your Units on market. The Fund will then be removed from the Official List of the ASX and transition to an open-ended unit trust on 22 November 2023.

Unitholders who wish to sell their Units on the ASX must do so before the Fund is suspended and removed from the Official List.

Unitholders who intend to remain invested in the Fund after de-listing must complete a Transition Identification Form in order to ensure they can continue receiving monthly income distributions, the ability to apply for new Units, or withdraw existing Units in the Fund after the Fund is de-listed. The Transition Identification Form will be published on Partners Group's website (www.partnersgroupaustralia.com.au) shortly.

Target distribution	Current distribution	Yield to 3yr	# of loans		
RBA+4.0%	RBA+5.5%	15.7%	386		

The target distribution is only a target and may not be met.

Net performance based on NTA (%)									
	1 month	3 months	6 months	1 year	3 years	5 years	Since inception		
Growth	1.03%	1.53%	2.31%	3.71%	0.71%	-	-2.32%		
Distribution	0.75%	2.57%	4.79%	9.03%	6.27%	-	5.69%		
Total return	1.77%	4.10%	7.10%	12.73%	6.97%	-	3.37%		

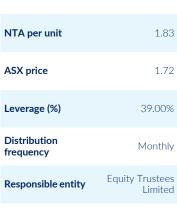
Past performance is not indicative of future results, there is no assurance that similar results will be achieved. Partners Group (2023). Performance figures are net of PG and underlying fees. Totals may not correspond with the sum of the separate figures due to rounding. Returns for periods more than one year are annualised.

Key facts	
In AUD	31.07.2023
Listing date	26.09.2019
Market capitalization	471'850'123
Total NTA	502'716'172
NITA	4.00

Monthly distribution based on \$2.00 issue price (%)													
	Jan	Feb	Mar	Apr	May	Jun	Jul	Aug	Sep	Oct	Nov	Dec	Total
2021	0.3%	0.3%	0.3%	0.3%	0.3%	0.7%	0.3%	0.3%	0.3%	0.3%	0.3%	0.3%	4.4%
2022	0.3%	0.3%	0.3%	0.3%	0.4%	0.8%	0.4%	0.5%	0.5%	0.5%	0.6%	0.6%	5.7%
2023	0.6%	0.6%	0.6%	0.6%	0.7%	0.9%	0.7%	-	-	-	-	-	4.7%



Past performance is not indicative of future results, there is no assurance that similar results will be achieved. Partners Group (2023). Performance figures are net of PG and underlying fees. Totals may not correspond with the sum of the separate figures due to rounding. Returns for periods more than one year are annualised.



Monthly update

Portfolio activity¹

New/increased exposures: 10

Exited/reduced exposures: 3

Over the month of July, the net performance (change in NTA plus distribution) per unit was 1.77%, bringing year-to-date returns to 11.15%. PGG continues to provide its distribution target of RBA +4% per annum.

The Underlying Fund beat the Global Loan Index 2 by 43bps last month and by 328bps year-to-date, due to strong credit selection in syndicated and direct debt. Overweight exposure to lower rated loans (single Bs and triple Cs) and non-cyclical industries supported the Underlying Fund's relative performance. The Underlying Fund's average price rose to 95.8, resulting in a current yield of 12.1%.

The Portfolio invested in a number of first lien loans, such as a UK childcare nursery operator; a global infrastructure services provider for industrial and commercial facilities, a solutions provider focusing on efficiency, safety, and environmental sustainability; and a healthcare revenue cycle management solutions provider. The Portfolio made a high-conviction credit investment by amending and extending the debt maturity of a European pharmaceutical supplier from 2025 to 2028, resulting in a margin uplift of over 100bps. The Underlying Fund boosted its direct debt allocation by investing in a French engineering company that specializes in inspecting and diagnosing infrastructure assets. The company has a well-established diverse customer base, strong sourcing abilities, and good visibility on future revenues.

While the Underlying Fund continues to be floating rate by nature, the Underlying Fund increased its exposure to bonds by investing in a leading European designer, manufacturer, and seller of small domestic appliances, with a cash generative business model, strong liquidity, and a positive long-term market growth outlook.

The Underlying Fund has reduced or exited three first lien loans due to depreciating fundamentals: a pharmaceutical service provider; a European organic food company; and a global industrial water treatment specialist.

The Portfolio continues to be fully deployed. Software remains the largest sector at 12%, followed by Health Care Providers & Services at 9%. The Underlying Fund has not experienced any default in July and all portfolio companies continue to pay their interest accordingly.

Market activity

US and European leveraged loans rallied in July, supported by an expected Fed outcome and strong economic data that may indicate a prolonged credit cycle.

US borrowers tapped into strong investor demand that lifted the secondary market via new-money M&A deals diverse offerings including dividend recapitalizations, refinancings, maturity extensions, and repricing. US loans recorded a 1.18% monthly return and year-to-date returns of 6.85%. Year-to-date returns were mainly driven by interest income, while price appreciation supported returns over the last two months. The average secondary trading price rose by 59bps to end the month at 94.83

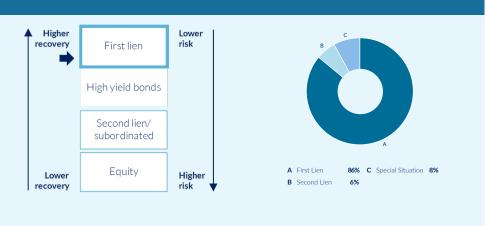
European loans outperformed their counterparts following a substantial increase in CLOs origination ahead of the summer holidays, returning 1.58%. This brings year-to-date returns to 9.37%, driven by a combination of price appreciation and interest income. The average secondary price rose to 95.27, increasing by 85bps over the month and by 939bps since the start of the year.

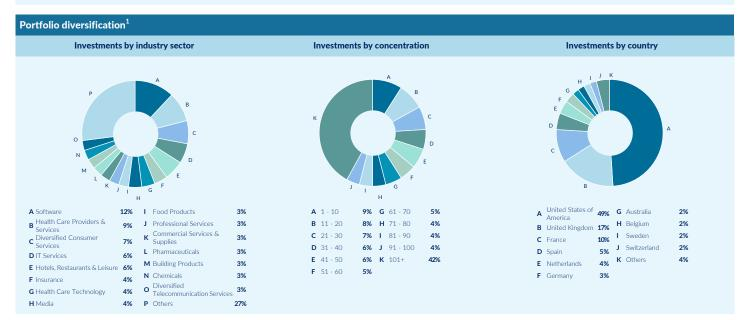
Portfolio strategy¹

The investment objective is to provide monthly income through exposure to a diversified pool of global private debt investments.

The investment strategy is to access a diversified portfolio of private debt investments through active origination, portfolio construction and risk management. The strategy will be implemented by dynamically allocating investments across the following three distinct private debt strategies:

- The First Lien loan strategy, representing 60-100%
- The Second Lien and Subordinated loan strategy, representing 0-20%
- The Special Situations strategy, representing 0-25%





Top 10 companies ¹			
Company name	Country	Industry sector	In %
Froneri	United Kingdom	Food Products	1.5%
Hotelbeds	Spain	Hotels, Restaurants & Leisure	1.1%
RLDatix	United States of America	Health Care Technology	1.1%
Nestle Skin Health	Switzerland	Pharmaceuticals	1.0%
Motor Fuel Group	United Kingdom	Specialty Retail	1.0%
Cognita Schools	United Kingdom	Diversified Consumer Services	1.0%
Parques Reunidos	Spain	Hotels, Restaurants & Leisure	1.0%
Sivantos	United States of America	Health Care Equipment & Supplies	0.9%
HelpSystems	United States of America	Software	0.9%
Upstream Rehabilitation	United States of America	Health Care Providers & Services	0.9%
Total largest 10 companies			10.3%

Strictly Confidential

About Partners Group

Partners Group is one of the largest private markets investment managers in the world.

Founded in Switzerland in 1996, we have endeavoured to be an innovative investment partner to clients and business partners worldwide. Over the last 25 years we have grown from our headquarters in Zug, Switzerland to 20 offices globally with more than 1,500 professionals. Partners Group's investment approach encompasses private equity, private real estate, private debt, private infrastructure and liquid private markets investments. Our focus is investing in quality companies and assets with growth and development potential. We proactively source these investment opportunities in different markets through our large, local investment teams and network of industry experts.

Platforms MacquarieWrap, BT Wrap, Asgard, BT Panorama, CFS FirstWrap, Netwealth, MLC (Investment only), Hub 24

Unit registry Boardroom Pty Limited Level 12, 225 George Street Sydney NSW 2000 T +61 2 9290 9600

Partners Group Private Markets (Australia) Pty Ltd Level 32, Deutsche Bank Place 126 Phillip Street Sydney NSW 2000 T +61 (2) 8216 1900 www.partnersgroupaustralia.com.au

Past performance is not indicative of future results, there is no assurance that similar results will be achieved. Partners Group (2023). Performance figures are net of PG and underlying fees. Monthly Update and Portfolio strategy. For illustrative purposes Past performance is not indicative or future results, there is no assurance that similar results will be a confident of the confidence of the confiden

Equity Trustees Limited ("Equity Trustees") (ABN 46 004 031 298), AFSL 240975, is the Responsible Entity for the Partners Group Global Income Fund. Equity Trustees is a subsidiary of EQT Holdings Limited (ABN 22 607 797 615), a publicly listed company on the Australian Securities Exchange (ASX: EQT) and is the Responsible Entity. This monthly report has been prepared by Partners Group Private Markets (Australia) Pty Ltd ACN 624 981 282 AFSL 509285 ("PGA"), to provide general information only. In preparing this monthly report, we did not take into account the investment objectives, financial situation or particular needs of any particular person. It is not intended to take the place of professional advice and you should not take action on specific issues in reliance on this information. Neither PGA, Equity Trustees nor any of its related parties, their employees or directors, provide any warranty of accuracy or reliability in relation to such information or accepts any liability to any person who relies on it. Past performance should not be taken as an indicator of future performance. You should obtain a copy of the Product Disclosure Statement before making a decision about whether to invest in this product.

The advice provided in this Monthly report is provided by PGA. Any advice provided is general financial product advice only and does not take into account your objectives, financial situation or needs. Before acting on the advice, you should consider how appropriate it is having regard to your objectives, financial situation and needs. You should consider the product disclosure statement for the Partners Group Global Income Fund ARSN 634 678 381 (Fund), and consider talking to a financial adviser before making a decision to invest in, or continuing to hold interests in the Fund. Interests in the Fund are issued by Equity Trustees. The product disclosure statement for the Fund is available at: https://www.partnersgroupaustralia.com.au/en/global-incomefund/global-income-fund-overview/product-disclosure-statement-pds/?pg protection id=28620-bn4sov9haddelr819veg.

PGA has been appointed as the promoter and the investment manager of the Fund by Equity Trustees in its capacity as responsible entity of the Fund. PGA may receive fees in these roles. These fees will generally be calculated as a percentage of the funds under management within the Fund. See section 7 of the PDS for further information about the management fee charged by the investment manager. You may request particulars of the fees that are paid to PGA and its related companies within a reasonable time of receiving the advice contained in this Monthly report.