

Monthly report as of 31 December 2020



Fund Facts

Number of issuers

423

Percentage of first ranking debt

92%

NTA monthly performance

• +1.64%

Investment objective and strategy

The investment objective is to provide monthly income through exposure to a diversified pool of global private debt investments.

The investment strategy is to access a diversified portfolio of private debt investments through active origination, portfolio construction and risk management. The strategy will be implemented by dynamically allocating investments across the following three distinct private debt strategies:

- The First Lien loan strategy, representing 60-100%
- The Second Lien and Subordinated loan strategy, representing 0-20%
- The Special Situations strategy, representing 0-25%

Portfolio '

The monthly net performance (based on Total return NTA per unit) was 1.64% for the month of December. PGG continues to distribute its distribution target of RBA +4% per annum.

During the month of December, the Fund's number of issuers in the portfolio increased from 411 to 423. PGG added six new deals directly to its portfolio across the healthcare, technology, retail and industrials sectors, and increased its exposure to eight existing portfolio names in which we hold strong credit conviction. As part of the new and increased deals, there were a number of investments into the Second Lien & Subordinated bucket, through investments into Second Lien loans; and the Special Situations bucket, through investments into Equity tranches; all of this is in line with the fund's strategy and will increase the overall yield of the portfolio. There were no exits or reductions in the month of December.

Market

The leveraged loan market finished 2020 with a positive month. After an unparalleled decline in March, the market continued to rebound strongly during the fourth quarter. The US S&P Leveraged Loan Index total return increased 1.3% in December, bringing the 2020 return to 3.1%, an impressive finish to a year where the index was in the red for most of the year. In Europe, the ELLI index also continued to improve during the final month of 2020, increasing 0.5%, and bringing the YTD return to 2.7%. Notably, 2020 brought the ELLI index its worst single month return (-14.7%) since the index's inception in 2002.

In the US, the weighted average bid of US leveraged loans increased to 96.19, which was 56 basis points below the prior 2020 high recorded back in February before the market sell-off. This recovery largely came after the Pfizer Inc. vaccine was announced at the beginning of November. The riskiest loan cohort continued to outperform in December. Additionally, the spread between B and B- loans continued to decline to 128bps, down from 175bps in November, marking a new two-year low. In Europe, the weighted average bid of the ELLI index increased to 97.55, nearly 20 points higher than the index's year low of 78.92 in March. The percentage of ELLI loans priced at 90 or lower declined to 6.6%, down from 6.9% in November and drastically different from March's 94.1% reading.

31.12.2020
Partners Group Global Income Fund
PGG
26.09.2019
519'936'335
522'926'096
Partners Group Private Markets (Australia) Pty Ltd
Equity Trustees Limited
Monthly
RBA Cash Rate +4% p.a.

Key figures		
In AUD	30.11.2020	31.12.2020
Share price	1.85	1.89
NTA per unit	1.88	1.90
Premium (Discount) to NTA	-1.79%	-0.57%
Leverage (in %)	41.85%	41.04%

Net performance (based on NTA per unit)								
In %	1 month	3 months	6 months	1 year	Since inception			
Total return	1.64%	5.48%	9.64%	-0.66%	0.48%			
Distribution	0.34%	1.04%	2.10%	4.65%	5.04%			
RBA cash rate	0.01%	0.04%	0.10%	0.32%	0.53%			
Excess return	1.63%	5.44%	9.54%	-0.99%	-0.06%			

Portfolio statistics	
In AUD	31.12.2020
Number of obligors	423
Current yield	4.69%
Current cash yield	4.60%
Current cash margin (bps)	423
Weighted average rating	B/B-
Spread duration (years)	4.33

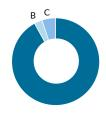
Monthly net performance (based on NTA per unit)													
	Jan	Feb	Mar	Apr	May	Jun	Jul	Aug	Sep	Oct	Nov	Dec	YTD
2019									-0.1%	-0.3%	0.5%	1.0%	1.1%
2020	0.4%	-1.8%	-23.1%	9.4%	6.2%	2.8%	1.3%	1.7%	0.9%	0.1%	3.7%	1.6%	-0.7%



PARTNERS GROUP GLOBAL INCOME FUND

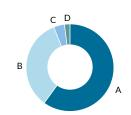
Monthly report as of 31 December 2020

Investments by type



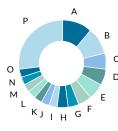
Α	First Lien	92%
В	Second Lien	3%
С	Special Situation	5%

Investments by currency



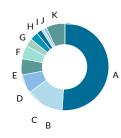
Α	USD	60%
В	EUR	34%
С	GBP	4%
D	AUD	2%

Investments by industry sector



	Α	Software	11%
	В	Health Care Providers & Services	10%
	С	Media	6%
	D	IT Services	6%
2	E	Diversified Consumer Services	6%
)	F	Diversified Telecommunication Services	5%
	G	Hotels, Restaurants & Leisure	4%
	Н	Chemicals	4%
	I	Insurance	3%
	J	Health Care Equipment & Supplies	3%
	K	Health Care Technology	3%
	L	Food Products	3%
	М	Specialty Retail	3%
	N	Professional Services	3%
	0	Aerospace & Defense	3%
	Р	Other	27%

Investments by country



Α	USA	51%
В	United Kingdom	14%
С	France	7%
D	Germany	6%
E	Netherlands	5%
F	Spain	3%
G	Australia	3%
Н	Sweden	2%
I	Switzerland	1%
J	Belgium	1%
K	Others	7%

Largest 10 investments			
Company name	Country	Industry sector	In %
Sivantos	Singapore	Health Care Equipment & Supplies	0.9%
Axel Springer	Germany	Media	0.8%
Sedgwick	USA	Insurance	0.8%
Busy Bees	UK	Diversified Consumer Services	0.8%
Madrid (fka Evonik Methacryla)	Germany	Chemicals	0.8%
athenahealth	USA	Health Care Technology	0.8%
Acrisure	USA	Insurance	0.8%
Refinitiv	USA	Diversified Financial Services	0.8%
Action	Netherlands	Food & Staples Retailing	0.8%
Idera	USA	Software	0.7%
Total largest 10 investments			8.0%

Research houses

ec (Recommended) SQM (Superior) Independent Investment Research (Recommended)

Boardroom Pty Limited Level 12, 225 George Street Sydney NSW 2000 T+61 2 9290 9600

MacquarieWrap, BT Wrap, Asgard, BT Panorama, CFS FirstWrap, Netwealth, MLC (Investment only), Hub 24

Partners Group Private Markets (Australia) Pty Ltd Level 32, Deutsche Bank Place 126 Phillip Street Sydney NSW 2000 Australia

Phone: +61 (2) 8216 1900 Fax: +61 (2)8216 1901 www.partnersgroupaustralia.com.au

Equity Trustees Limited

Equity Trustees Limited ("Equity Trustees") (ABN 46 004 031 298), AFSL 240975, is the Responsible Entity for the Partners Group Global Income Fund. Equity Trustees is a subsidiary of EQT Holdings Limited (ABN 22 607 797 615), a publicly listed company on the Australian Securities Exchange (ASX: EQT) and is the Responsible Entity. This monthly report has been prepared by Partners Group Private Markets [Australia] Pty Ltd ACN 624 981 282 AFSL 509285 ("Partners Group"), to provide general information only. In preparing this monthly report, we did not take into account the investment objectives, financial situation or particular needs of any particular person. It is not intended to take the place of professional advice and you should not take action on specific issues in reliance on this information. Neither Partners Group, Equity Trustees", their employees or directors, provide any warranty of accuracy or reliability in relation to such information or accepts any liability to any person who relies on it. Past performance should not be taken as an indicator of future performance. You should obtain a copy of the Product Disclosure Statement before making a decision about whether to invest in this product.

The advice provided in this Monthly report is provided by Partners Group Private Markets (Australia) Pty Limited ACN 624 981 282 AFSL 509285 (PGA). Any advice provided is general financial product advice only and does not take into account your objectives, financial situation or needs. Before acting on the advice, you should consider how appropriate it is having regard to your objectives, financial situation and needs. You should consider the product disclosure statement for the Partners Group Global Income Fund ARSN 634 678 831 (Fund), and consider talking to a financial adviser before making a decision to invest in, or continuing to hold, interests in the Fund are issued by Equity Trustest intered ACN 004 31 298 AFSL 240 975. The product disclosure statement for the Fund is available at <a href="https://www.partnersgroupaustralia.com.au/en/global-income-fund-overview/product-disclosure-statement-pds/?pg.protection_id=28620bn4sov9haddelr819veg.

PGA has been appointed as the promoter and the investment manager of the Fund by EQT in its capacity as responsible entity of the Fund. PGA may receive fees in these roles. These fees will generally be calculated as a percentage of the funds under management within the Fund. See section 7 of the PDS for further information about the management fee charged by the investment manager. You may request particulars of the fees that are paid to PGA and its related companies within a reasonable time of receiving the advice contained in this Monthly report.

The rating issued 09/2020 is published by Lonsec Research Pty Ltd ABN 11 151 658 561 AFSL 421 445 (Lonsec). Ratings are general advice only, and have been prepared without taking account of your objectives, financial situation or needs. Consider your personal circumstances, read the product disclosure statement and seek independent financial advice before investing. The rating is not a recommendation to purchase, sell or hold any product. Past performance information is not indicative of future performance. Ratings are subject to change without notice and Lonsec assumes no obligation to update. Lonsec uses objective criteria and receives a fee from the Fund Manager. Visit lonsec.com.au for ratings information and to access the full report. © 2020 Lonsec. All rights reserved.

The rating contained in this document is issued by SQM Research Pty Ltd ABN 93 122 592 036 AFSL 421913. SQM Research is an investment research firm that undertakes research on investment products exclusively for its wholesale clients, utilising a proprietary review and star rating system. The SQM Research star rating system is of a general nature and does not take into account the particular circumstances or needs of any specific person. The rating may be subject to change at any time. Only licensed financial advisers may use the SQM Research star rating system in determining whether an interment is appropriate to a person's particular circumstances or needs. You should read the product disclosure statement and consult a licensed financial adviser before making an investment decision in relation to this investment product. SQM Research receives a fee from the Fund Manager for the research and rating of the managed investment scheme.

Investors should refer to the research report and associated disclaimer contained within it. finalised by Independent Investment Research (Aust) Ptv Limited in July 2019 and based on the PDS dated 29 July 2019 issued by the Partners Group Private Markets (Australia) Pty Ltd. The research report is published on http://www.independentresearch.com.au/?pg_protection_id=28620-bn4sq5phaddelr81a3f0